

Oral Roberts University 2022 Post Graduate Survey

Statistics for Graduates from December 2021, May 2022, & August 2022

> Prepared By: Office of Career Services Learning Resource Center – 3<sup>rd</sup> Floor Suite 314

# hireORUgrads

# **Table of Contents**

College of Education Executive Summary	3
Statistical Breakdown 2021 – 2022	5
Employers of College of Education 2021 – 2022 Graduates	6
Early Childhood Education/ Educational Leadership	7
Elementary Education/English Language Teaching in a Global Classroom	8
English Language Learner/Interdisciplinary Studies	9
Music Education	10
Math Education	11
Master of Teaching and Educational Leadership	12
School Administration	12



**College of Education** 

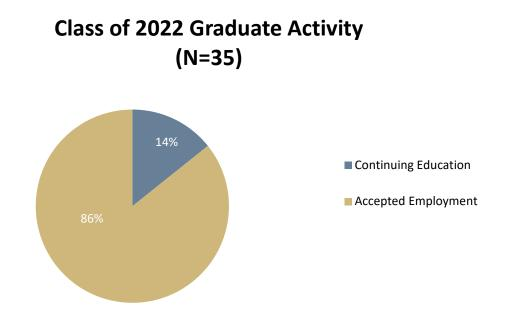
Statistics for Graduates from December 2021, May 2022, & August 2022

2021 - 2022 Post Graduate Survey

# hireORUgrads

#### College of Education (2021 - 2022) Executive Summary

The 2022 graduating class included **39 students (4.45%)** from the College of Education. ORU was able to collect information from **35 students**, representing a knowledge rate of **89.74%**. Of the 35 graduates, **5 or 14.28%** were **Attending Graduate School**, **30 or 85.72%** were **Employed**, **0 or 0%** were **Not Seeking Employment**, and **0 or 0%** were **Seeking Full Time Employment**. These figures have been further broken down by department in the following charts:



Of ORU's knowledge rate on the 35 graduates, 0% were still seeking employment, resulting in a **100% career outcomes** rate for the College of Education graduate and undergraduate students for 2021 - 2022. Of the 30-seeking employment, **100% were employed** and 0% were still seeking employment six months after graduation.



#### College of Education – Statistical Breakdown, 2021 - 2022

	US Students	Percentage	International	Percentage	Total	Percentage
Knowledge Rate	29	87.88%	6	100.00%	35	89.74%
Not Reached	4	12.12%	0	0.00%	4	10.26%
Total Graduates	33	100%	6	100%	39	100%
Knowledge Rate Breakdown Seeking Employment	27	93.10%	3	50.00%	30	85.71%
Not Seeking Employment	0	0.00%	0	0.00%	0	0.00%
Furthering Education	2	6.90%	3	50.00%	5	14.29%

#### Seeking Employment Breakdown

Employed	27	100.00%	3	100.00%	30	100.00%
Still Seeking	0	0.00%	0	0.00%	0	0.00%
Career Outcomes Bote of 1009/						

**Career Outcomes Rate of 100%** 

#### **Undergraduate Level Students**

	US Students	Percentage	International	Percentage	Total	Percentage
Knowledge Rate	14	82.35%	1	100.00%	15	83.33%
Not Reached	3	17.65%	0	0.00%	3	16.67%
Total Graduates	17	100%	1	100%	18	100%

#### Knowledge Rate Breakdown

Seeking Employment	13	92.86%	1	100%	14	93.33%
Not Seeking Employment	0	0.00%	0	0%	0	0.00%
Furthering Education	1	7.14%	0	0%	1	6.67%

#### Seeking Employment Breakdown

Employed	13	100.00%	1	100.00%	14	100.00%
Still Seeking	0	0.00%	0	00.00%	0	0.00%

#### **Career Outcomes Rate of 100%**

#### **Graduate Level Students:**

	US Students	Percentage	International	Percentage	Total	Percentage
Knowledge Rate	15	93.75%	5	100.00%	20	95.24%
Not Reached	1	6.25%	0	0.00%	1	4.76%
Total Graduates	16	100%	5	100%	21	100%

#### Knowledge Rate Breakdown

Seeking Employment	14	93.33%	2	40.00%	16	80.00%
Not Seeking Employment	0	0.00%	0	0.00%	0	0.00%
Furthering Education	1	06.67%	3	60.00%	4	20.00%

#### Seeking Employment Breakdown

Employed	14	100.00%	2	100.00%	16	100.00%
Still Seeking	0	0.00%	0	0.00%	0	0.00%
Carrow Outcomes Data of 1000/						

#### **Career Outcomes Rate of 100%**

### **Employers of the College of Education 2022 Graduates:**

ACES	Joy Christian Academy Preschool
Atlee Christian Academy	Lake Highland Preparatory School
Cambridge Public Schools	Living Word Church
Collinsville Public Schools	National Heritage Academy
Flagler County Public Schools	Oklahoma City University
Creekside Christian Academy	Oral Roberts University
Ellen Ochoa Elementary	Pasture of Life Christ Discipleship Ministry
Frisco Independent School District	Peggs School
Guam Department of Education	The Warrior Poet
Jefferson Elementary	Union Public School District
Jenks Public Schools	

### Graduate Schools Attended by Students from the College of Education:

Oral Roberts University

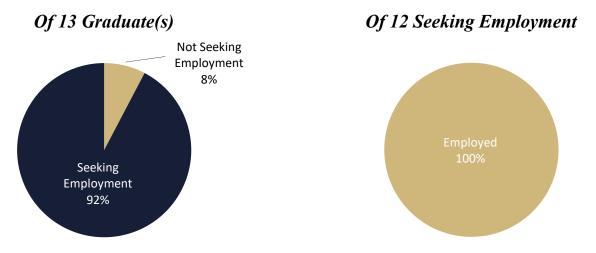
# **Early Childhood Education**

One Graduate, with a Knowledge Rate of 0%

Average GPA: 3.73

# **Educational Leadership**

Fourteen Graduates, with a Knowledge Rate of 92.85%



Hiring Employer(s): Creekside Christian Academy, Flagler County Public Schools, Joy Christian Academy, Lake Highland Preparatory School, Living Word Church, Oklahoma City University, Oral Roberts University, Pasture of Life Christ Discipleship Ministry, Peggs School, The Warrior Poet

Graduate School(s): Oral Roberts University

# **Elementary Education**

Twelve Graduates, with a Knowledge Rate of 91.67%



Hiring Employer(s): Atlee Christian Academy, Collinsville, Public Schools, Ellen Ochoa Elementary, Frisco Independent School District, Jefferson Elementary, Jenks Public School, National Heritage Academy, Union Public Schools

Graduate School(s): Oral Roberts University

Average GPA: 3.80

# **English Language Teaching Global Classroom**

Four Graduates, with a Knowledge Rate of 75%

**Of 3 Respondent(s)** 



**Of 3 Seeking Employment** 



Hiring Employer(s): ACES, Union Public Schools

Graduate School(s): N/A

# English Language Learner

One Graduate, with a Knowledge Rate of 100%

# **Of 1 Respondent(s)**



**Of 1 Seeking Employment** 



Hiring Employer(s): Union Public Schools

Graduate School(s): N/A

### **Interdisciplinary Studies**

One Graduate, with a Knowledge Rate of 100%

**Of 1 Graduate(s)** 



Hiring Employer(s): N/A

Graduate School(s): Oral Roberts University

Average GPA: 3.94

# **Music Education/K-12**

Two Graduates, with a Knowledge Rate of 100%



Hiring Employer(s): Life.Church

Graduate School(s): University of Central Oklahoma

Mathematics Education Two Graduates, with a Knowledge Rate of 100%



Hiring Employer(s): Bigfoot Insurance, My Singaporean Guardian

Graduate School(s): MetroWest Christian Academy, Rockwall Independent School District

# **Master of Teaching and Educational Leadership**

One Graduate, with a Knowledge Rate of 100%

# **Of 1 Graduate(s)**



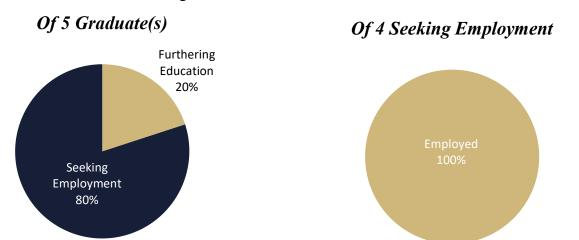
Hiring Employer(s): N/A

Graduate School(s): Oral Roberts University

Average GPA: 4.0

# **School Administration**

Five Graduates, with a Knowledge Rate of 100%



Hiring Employer(s): Cambridge Public Schools, Guam Department of Education, Oral Roberts University

Graduate School(s): N/A